stChris

GCSE Examination Results 2020

GCSE Results Summary

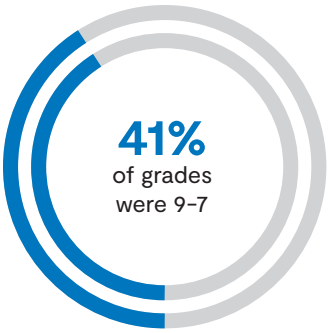

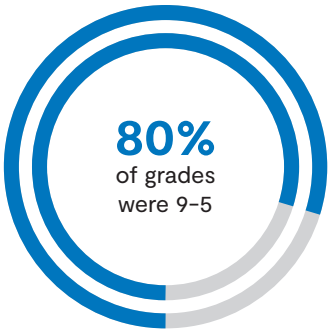

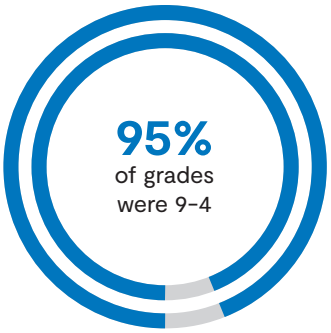

Year on Year Comparison

2020	2019	2018	2017	2016
Percentage of 95% grades 9 to 4	86%	86%	90%	86%

GCSE Breakdown by Subject

Subject	9	8	7	6	5	4	3	2	1	U
Art	4	9	10	4	3	1	0	0	0	0
Art 3D	4	3	3	5	0	0	0	0	0	0
Biology	3	5	8	6	1	0	0	0	0	0
Chemistry	4	7	9	1	0	0	0	0	0	0
Computer Science	1	3	3	1	1	4	1	0	0	0
Drama	1	1	5	7	5	2	0	0	0	0
English	1	8	10	20	9	7	8	0	0	0
English Literature	1	8	10	19	4	14	6	1	0	0
Film Studies	1	3	2	5	4	4	1	0	0	0
Food Prep & Nutrition	0	2	1	2	3	2	1	0	0	0
French	2	4	3	4	3	1	0	0	0	0
Geography	2	6	10	4	6	3	1	0	0	0
History	0	2	6	9	7	3	0	0	0	0
Maths	7	5	4	10	18	17	1	1	0	0
Music	2	1	4	3	1	2	0	0	0	0
PE	0	3	2	1	4	3	1	0	0	0
Physics	5	6	5	4	2	0	0	0	0	0
Spanish	0	4	3	2	1	2	1	0	0	0
Trilogy Science 1	0	1	8	13	6	9	1	0	0	0
Trilogy Science 2	0	0	4	12	10	10	2	0	0	0
Other	0	1	0	0	0	0	0	0	0	0